- e sales@laminghope.com
- t 020 3617 1333





Lullington Garth, Borehamwood, WD6

£2,400 pcm

- Largely extended three bedroom semi detached house
- Four receptions + Office
- Downstairs guest W.C.
- Off street parking
- Large private garden
- South side of Borehamwood + 0.6 miles from Elstree & Borehamwood train station
- 0.4 Miles from Yavneh College
- Short walk to High street
- Move in date from 21/7/22 + Unfurnished






L&H Residential are proud to bring to the market this largely extended semi detached house located on the South side of Borehamwood just 0.6 miles from Elstree & Borehamwood train station and a short walk to high street, bus routes, Yavneh College and many other popular schools. The accommodation comprises of; three bedrooms, family bathroom, four reception rooms, study, downstairs guest W.C and a large family kitchen. The property also benefits from off street parking, garage and a large rear garden.

Unfurnished & move in date from 19/7/22
An early viewing is advised










Lullington Garth, Borehamwood, WD6

£2,400 pcm

A largely extended three bedroom semi detached house located on the South side of Borehamwood just 0.6 miles from Elstree & Borehamwood train station.







Lullington Garth, WD6



Illustration for identification purposes only, measurements are approximate, not to scale. FloorplansUsketch.com © 2022 (ID870611)

Laminghope

12 Shenley Road, Borehamwood, Hertfordshire, WD6 1DL

T: 020 3617 1333

E: enquiries@laminghope.com